

BUREAU OF THE Fiscal Service

Page(s)

Highway Trust Fund 69X8102 Investment Reporting FY 2024 December 31, 2023 Period Name: 2024-03

Table of Contents

Investment Report - 69X810212-5Investment Report - 69X810226-9Trial Balance(s)10-14Balance Sheet15-17Income Statement18-20Monthly Activity21-26Footnotes27-29

Highway Trust Fund Investment Summary 69X81021 - Highway Trust FY 2024 December 31, 2023 Period Name: 2024-03

Summary of Investment Activity

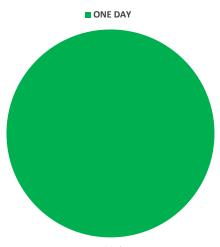
Beginning Investmen			83,847,410,949.72
	Investment Transaction Activity Per Actual Date Co	mpleted	
	Total Purchases	1,654,262,296,865.32	
	Total Maturities	(1,655,602,468,599.49)	
	Total Sells		
	Total Investment Transactions		(1,340,171,734.17)
	Transactions that affect Buy/Sell		
	Investment Activity		
	Total Initial Discount	-	
	Total Initial Premium	-	
	Total Amortization Cost	-	
	Total Income Earn One Day	(358,266,782.31)	
	Total Income on Market Based Investments	-	
	-	(358,266,782.31)	
	Monthly Receipts/Disbursement/Residual		
	Additions	741,985,564.75	
	Subtractions	956,694,000.00	
	Residual/ Activity in USSGL 1010	(241,048.27)	
		1,698,438,516.48	
	Total Transactions that affect Investment Balance	1,340,171,734.17	
inding Investment B	alance		82,507,239,215.55

Security Balances

Security Balances													
Security Number		Security Description	Maturity Date	Interest Rate/ Coupon Rate	Amount Shar/Par	Initial Discount	Initial Premium	Amortization	Accrued Income	Estimated Next Coupon Amount	Next Coupon Date	Yield to Maturity	Weighted Yield to Maturity
ONE DAY 12/29/2023	ONE DAY	ONE DAY 5.420% 01/02/2024	1/2/24	5.420%	82,507,239,215.55		-		24,843,846.47			5.42%	5.42%
						-	-						
					-		-						
					-		-						
					-		-						
							-		•				
						-	-		•				
						-	-		•				
						-	-		•				
												<u> </u>	<u> </u>
						-							
					-								
						-	-				1	1	1
			• •										
					-	-	-						1
					-	-	-						
					-	-	-						
		Total			82,507,239,215.55	-	-	-	24,843,846.47			5.42%	5.42%

Highway Trust Fund 69X81021 - Highway Trust FY 2024 December 31, 2023 Period Name: 2024-03

Investment Allocation



100%

Investment Allocation								
Туре	Amount Shar/Par	Percentage						
ONE DAY	82,507,239,215.55	100%						
Total	82,507,239,215.55	100%						
	-							

Highway Trust Fund Investment Transactions 69X81021 - Highway Trust FY 2024 December 31, 2023 Period Name: 2024-03

Summary of Investment Transactions Per Effective Date							
Total Buy(Purchases)	1,654,262,296,865.32						
Total Maturities	(1,655,602,468,599.49)						
Total Sells	-						
Total Income	358,266,782.31						
Total Initial Discount	-						
Total Initial Premium	-						

Date	Securities	Transaction Code	Share Par	Income	Initial Discount	Initial Premium
12/01/2023 ONE	DAY 5.400% 12/01/2023	MATU	(83,847,410,949.72)	12,577,111.64	-	
12/01/2023 ONE	DAY 5.400% 12/04/2023	BUY	82,365,988,061.36	-	-	
12/04/2023 ONE	DAY 5.400% 12/04/2023	MATU	(82,365,988,061.36)	37,064,694.63	-	
12/04/2023 ONE	DAY 5.400% 12/05/2023	BUY	82,403,052,755.99	-	-	
12/05/2023 ONE	DAY 5.400% 12/05/2023	MATU	(82,403,052,755.99)	12,360,457.91	-	
12/05/2023 ONE	DAY 5.400% 12/06/2023	BUY	82,416,849,697.42	-	-	
12/06/2023 ONE	DAY 5.400% 12/06/2023	MATU	(82,416,849,697.42)	12,362,527.45	-	
12/06/2023 ONE	DAY 5.390% 12/07/2023	BUY	82,429,212,224.87	-	-	
12/07/2023 ONE	DAY 5.390% 12/07/2023	MATU	(82,429,212,224.87)	12,341,484.83	-	
	DAY 5.380% 12/08/2023	BUY	82,441,553,709.70	-	-	
	DAY 5.380% 12/08/2023	MATU	(82,441,553,709.70)	12.320.432.19	-	
	DAY 5.370% 12/11/2023	BUY	83,070,519,141.89	12,020,102.10	-	
	DAY 5.370% 12/11/2023	MATU	(83,070,519,141.89)	37,174,057.32		
	DAY 5.390% 12/11/2023	BUY	83,107,693,199.21	37,174,037.32	-	
	DAY 5.390% 12/12/2023	MATU	(83,107,693,199.21)	12,443,068.51	-	
	DAY 5.390% 12/12/2023	BUY	83,120,136,267.72	12,445,000.51	-	
	DAY 5.390% 12/13/2023	MATU	(83,120,136,267.72)	12.444.931.51		
	DAY 5.380% 12/13/2023	BUY	83,132,581,199.23	12,444,931.31	-	
				-		
	DAY 5.380% 12/14/2023	MATU	(83,132,581,199.23)	12,423,702.41	-	
	DAY 5.370% 12/15/2023	BUY	83,145,004,901.64	-	-	
	DAY 5.370% 12/15/2023	MATU	(83,145,004,901.64)	12,402,463.23	-	
	DAY 5.390% 12/18/2023	BUY	82,448,407,364.87	-	-	
	DAY 5.390% 12/18/2023	MATU	(82,448,407,364.87)	37,033,076.31	-	
	DAY 5.380% 12/19/2023	BUY	82,485,440,441.18	-	-	
	DAY 5.380% 12/19/2023	MATU	(82,485,440,441.18)	12,326,990.82	-	
	DAY 5.360% 12/20/2023	BUY	82,497,767,432.00	-	-	
	DAY 5.360% 12/20/2023	MATU	(82,497,767,432.00)	12,283,000.93	-	
	DAY 5.350% 12/21/2023	BUY	82,510,050,432.93	-	-	
	DAY 5.350% 12/21/2023	MATU	(82,510,050,432.93)	12,261,910.27	-	
12/21/2023 ONE	DAY 5.350% 12/22/2023	BUY	82,522,312,343.20	-	-	
12/22/2023 ONE	DAY 5.350% 12/22/2023	MATU	(82,522,312,343.20)	12,263,732.53	-	
12/22/2023 ONE	DAY 5.380% 12/26/2023	BUY	81,625,576,075.73	-	-	
12/26/2023 ONE	DAY 5.380% 12/26/2023	MATU	(81,625,576,075.73)	48,793,955.48	-	
12/26/2023 ONE	DAY 5.380% 12/27/2023	BUY	83,331,850,031.21	-	-	
12/27/2023 ONE	DAY 5.380% 12/27/2023	MATU	(83,331,850,031.21)	12,453,482.03	-	
12/27/2023 ONE	DAY 5.380% 12/28/2023	BUY	83,344,303,513.24	-	-	
	DAY 5.380% 12/28/2023	MATU	(83,344,303,513.24)	12,455,343.14	-	
	DAY 5.390% 12/29/2023	BUY	83,356,758,856.38	-	-	
	DAY 5.390% 12/29/2023	MATU	(83,356,758,856.38)	12,480,359.17	-	
	DAY 5.420% 01/02/2024	BUY	82,507,239,215.55	-	-	
		1	-	-	-	
		1	-	-	-	
		1	-	-	-	
		1				
		1		-		
		1 1	-	-		
		1 1		-	-	
		1	-	-		
		1	-	-		
		1	-	-		
			(1,340,171,734.17)	358,266,782.31	-	

Highway Trust Fund Investment - Market Valuation 69X81021 - Highway Trust FY 2024 December 31, 2023 Period Name: 2024-03

Security Number	Security Description	Purchase Date	Original Price	Shares/Par	Initial Discount	Initial Premium	Cost	Amortization	Net Investments	Accrued Interest	Price	Market Value	Unrealized Gain/Loss
ONE DAY 12/29/2023	ONE DAY 5.420% 01/02/2024	12/29/23	100.0000	82,507,239,215.55	-	-	82,507,239,215.55	-	82,507,239,215.55	24,843,846.47	100.00000	82,507,239,215.55	0.00
				-									
				-									
				-									
				-									
				-									
				-									
				-									
				-									
				-									
				-									
				-									
				-									
				-									
						,							
				•									
				•									
				•									
			TOTALS	82,507,239,215.55		0.00	82,507,239,215.55	0.00	82,507,239,215.55			82,507,239,215.55	0.00
				-	-	-	-	-	•	-			

SGL's on Trial Balances:	1610	1611	1612	Cost	1613	Net Investments	1342
OBIEE Trial Balance:	82,507,239,215.55	0.00	0.00	82,507,239,215.55	0.00	82,507,239,215.55	24,843,846.47
Difference should be zero:	0.00	0.00	0.00	0.00	0.00	0.00	0.00

Highlighted cell(s) due to weekend interest payments and maturities not appearing as part of the InvestOne accrued interest and principal outstanding balances.

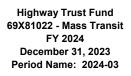
Highway Trust Fund Investment Summary 69X81022 - Mass Transit FY 2024 December 31, 2023 Period Name: 2024-03

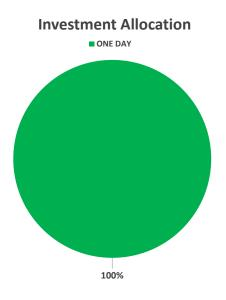
Summary of Investment Activity

Balance		30,621,033,997.94
	al Date Completed	
Total Purchases		
Total Maturities		
	(012,200,004,140.00)	
		(249.312.532.71)
Total investment mansactions		(240,312,032.71)
Transactions that affect Buy/Sell		
Total Initial Discount		
Total Initial Premium		
Total Amortization Cost		
	(132 674 467 20)	
Total Income on Market Based Investment	(102,014,401.25)	
-		
	(132,674,467.29)	
Monthly Receipts/Disbursement/Residual		
Additions	(432.825.000.00)	
Subtractions	814.812.000.00	
Residual/ Activity in USSGL 1010		
	381,987,000.00	
tal Transactions that affect Investment Balance	249,312,532.71	
lance		30.371.721.465.23
	Total Purchases Total Munities Total Sells Total Investment Transactions Transactions that affect Buy/Sell Investment Activity Total Initial Discourt Total Initia Discourt Total Initia Mission Cost Total Income Earn One Day Total Income on Market Based Investment Monthy Receipts/Disbursement/Residual Additions	Investment Transaction Activity Per Actual Date Completed Total Purchases (512,043,8152,88 Total Maturities (512,248,654,145,28) Total Investment Transactions Transactions that affect Boy/Sell Investment Activity Total Inflo Buscuth Total Inflo Bun Otal (132,674,467,29) Total Inflo Bun Otal (132,674,467,29) Total Inflo Bun Otal (132,674,467,29) Total Inflo Bun Otal (132,674,467,29) Total Inflo Bun Otal (132,674,467,29) Additions (132,674,467,29) Buscuth Activity Intersection (132,674,467,29) Subtractions (132,674,467,29) Subtractions (132,674,467,29) Buscuth Activity Intersection (132,674,467,29) Subtractions (132,674,467,29) Buscuth Activity Intersection (132,674,467,29) Subtractions (132,674,467,29) Buscuth Activity Intersection (132,674,4

Security Balances

Security Balances													
Security Number	Туре	Security Description	Maturity Date	Interest Rate/ Coupon Rate	Amount Shar/Par	Initial Discount	Initial Premium	Amortization	Accrued Income	Estimated Next Coupon Amount	Next Coupon Date	Yield to Maturity	Weighted Yield to Maturity
ONE DAY 12/29/2023	ONE DAY	ONE DAY 5.420% 01/02/2024	1/2/24	5.420%	30,371,721,465.23			-	9,145,262.80			5.42%	5.42%
					-			-					
					-			-					
					-			-					
					-			-					
					-								
													1
					-								
					-			-					
					-								
								-					
					-			-					
	1				-		-	-					1
		Total			30,371,721,465.23	-		-	9,145,262.80			5.42%	5.42%





Investment Allocation								
Туре	Percentage							
ONE DAY	30,371,721,465.23	100%						
Total	30,371,721,465.23	100%						

Highway Trust Fund Investment Transactions 69X81022 - Mass Transit FY 2024 December 31, 2023 Period Name: 2024-03

Summary of Investment Transaction	ons Per Effective Date
Total Buy(Purchases)	612,049,341,612.68
Total Maturities	(612,298,654,145.39)
Total Sells	-
Total Income	132,674,467.29
Total Initial Discount	-
Total Initial Premium	-

Date	Securities	Transaction Code	Share Par	Income	Initial Discount	Initial Premium
12/01/2023	ONE DAY 5.400% 12/01/2023	MATU	(30,621,033,997.94)	4,593,155.10	-	-
12/01/2023	ONE DAY 5.400% 12/04/2023	BUY	30,625,627,153.04	-	-	-
12/04/2023	ONE DAY 5.400% 12/04/2023	MATU	(30,625,627,153.04)	13,781,532.22	-	-
12/04/2023	ONE DAY 5.400% 12/05/2023	BUY	30,639,408,685.26	-	-	-
12/05/2023	ONE DAY 5.400% 12/05/2023	MATU	(30,639,408,685.26)	4,595,911.30	-	-
	ONE DAY 5.400% 12/06/2023	BUY	30,644,004,596.56	-	-	-
	ONE DAY 5.400% 12/06/2023	MATU	(30,644,004,596.56)	4.596.600.69	-	-
	ONE DAY 5.390% 12/07/2023	BUY	30,648,601,197.25	-		-
	ONE DAY 5.390% 12/07/2023	MATU	(30,648,601,197.25)	4,588,776.68	-	-
	ONE DAY 5.380% 12/08/2023	BUY	30,653,189,973.93	-	-	-
	ONE DAY 5.380% 12/08/2023	MATU	(30,653,189,973.93)	4,580,948.95		-
	ONE DAY 5.370% 12/11/2023	BUY	30,853,384,922.88	1,000,010.000		
	ONE DAY 5.370% 12/11/2023	MATU	(30,853,384,922.88)	13,806,889.75		_
	ONE DAY 5.390% 12/11/2023	BUY	30,867,191,812.63	13,000,003.13	-	-
	ONE DAY 5.390% 12/12/2023	MATU	(30,867,191,812.63)	4,621,504.55		
	ONE DAY 5.390% 12/12/2023	BUY	30,871,813,317.18	4,021,004.00	-	-
	ONE DAY 5.390% 12/13/2023	MATU	(30,871,813,317.18)	4,622,196.49		-
	ONE DAY 5.380% 12/13/2023	BUY	30,876,435,513.67	4,022,190.49		-
	ONE DAY 5.380% 12/14/2023	MATU	(30.876,435,513.67)	4.614.311.75		
		BUY	30.881.049.825.42	4,014,311.73	-	
	ONE DAY 5.370% 12/15/2023			-		
	ONE DAY 5.370% 12/15/2023	MATU	(30,881,049,825.42)	4,606,423.27	-	-
	ONE DAY 5.390% 12/18/2023	BUY	30,885,656,248.69	-	-	-
	ONE DAY 5.390% 12/18/2023	MATU	(30,885,656,248.69)	13,872,807.27	-	-
	ONE DAY 5.380% 12/19/2023	BUY	30,899,529,055.96	-	-	-
	ONE DAY 5.380% 12/19/2023	MATU	(30,899,529,055.96)	4,617,762.95	-	-
	ONE DAY 5.360% 12/20/2023	BUY	30,904,146,818.91	-	-	-
	ONE DAY 5.360% 12/20/2023	MATU	(30,904,146,818.91)	4,601,284.08	-	-
	ONE DAY 5.350% 12/21/2023	BUY	30,108,748,102.99	-	-	-
	ONE DAY 5.350% 12/21/2023	MATU	(30,108,748,102.99)	4,474,494.51	-	-
	ONE DAY 5.350% 12/22/2023	BUY	30,113,222,597.50	-	-	-
	ONE DAY 5.350% 12/22/2023	MATU	(30,113,222,597.50)	4,475,159.47	-	-
12/22/2023	ONE DAY 5.380% 12/26/2023	BUY	30,117,697,756.97	-	-	-
12/26/2023	ONE DAY 5.380% 12/26/2023	MATU	(30,117,697,756.97)	18,003,690.44	-	-
12/26/2023	ONE DAY 5.380% 12/27/2023	BUY	30,358,100,447.41	-	-	-
12/27/2023	ONE DAY 5.380% 12/27/2023	MATU	(30,358,100,447.41)	4,536,849.46	-	-
12/27/2023	ONE DAY 5.380% 12/28/2023	BUY	30,362,637,296.87	-	-	-
12/28/2023	ONE DAY 5.380% 12/28/2023	MATU	(30,362,637,296.87)	4,537,527.46	-	-
12/28/2023	ONE DAY 5.390% 12/29/2023	BUY	30,367,174,824.33	-	-	-
12/29/2023	ONE DAY 5.390% 12/29/2023	MATU	(30,367,174,824.33)	4,546,640.90	-	-
12/29/2023	ONE DAY 5.420% 01/02/2024	BUY	30,371,721,465.23	-	-	-
			-	-		-
		1	-	-	-	-
			-	-	-	-
		1		-	-	-
			-	-	-	-
		1		-		
		1		-		
		1		-		-
		1	-	-		
Tatal		1		-		
Total			(249,312,532.71)	132,674,467.29	-	-

Highway Trust Fund Investment - Market Value 69X81022 - Mass Transit FY 2024 December 31, 2023 Period Name: 2024-03

Security Number	Security Description	Purchase Date	Original Price	Shares/Par	Initial Discount	Initial Premium	Cost	Amortization	Net Investments	Accrued Interest	Price	Market Value	Unrealized Gain/Loss
ONE DAY 12/29/2023	ONE DAY 5.420% 01/02/2024	45,289.00	100.00	30,371,721,465.23	0.00	0.00	30,371,721,465.23	0.00	30,371,721,465.23	9,145,262.80	100.00000	30,371,721,465.23	0.00
				0.00									
				0.00									
				0.00									
				0.00									
				0.00									
				0.00									
				0.00									
				0.00									
				0.00									
				0.00									
				0.00									
				0.00									
				0.00									
				0.00									
				0.00									
				0.00									
				-									
				-									
				-									
			TOTALS	30,371,721,465.23	0.00	0.00	30,371,721,465.23	0.00	30,371,721,465.23	9,145,262.80		30,371,721,465.23	0.00
-				-	-	-	-	-		-			

SGL's on Trial Balances:	1610	1611	1612	Cost	1613	Net Investments	1342
OBIEE Trial Balance:	30,371,721,465.23	0.00	0.00	30,371,721,465.23	0.00	30,371,721,465.23	9,145,262.80
Difference should be zero:	0.00	0.00	0.00	0.00	0.00	0.00	0.00

Highlighted cell(s) due to weekend interest payments and maturities not appearing as part of the InvestOne accrued interest and principal outstanding balances.

Highway Trust Fund (Combined) Investment Related - Trial Balance - Unaudited 69X8102 FY 2024 December 1, 2023 through December 31, 2023 Period Name: 2024-03

0	USSGL	COST CENTER	USSGL/COST CENTER DESCRIPTION	MANDATORY(M)/DISCRETIONARY(D) BALANCE(B)/NEW(N), COMBINATION(XX)	BEGINNING MONHTLY BALANCE	NET MONTHLY ACTIVITY	YEAR TO DATE BALANCE
	101000	-	FUND BALANCE WITH TREASURY	-	1,436,483.52	-241,048.27	1,195,435.25
		-	INTEREST RECEIVABLE - INVESTMENTS		0.00	33,989,109.27	33,989,109.27
		-	INVESTMENTS IN U.S TREASURY SECURITIES ISSUED BY THE BUREAU OF THE FISCAL SERVICE	-	114,468,444,947.66	-1,589,484,266.88	112,878,960,680.78
101000 - FUND E 134200 - INTERE 161000 - INVEST 331000 - CUMUL subtotal - FTMA53210000 411400 TFMA53210000 TRAFE TFMA53200800 MOTOF TFMA53200800 MOTOF TFMA53210000 TFMA53200800 HIGHW TFMA58040700 DIESEL TFMA58040700 DIESEL TFMA58040700 HIGHW TFMA58041000 HEAVY TFMA58041000 GASOL			CUMULATIVE RESULTS OF OPERATIONS		-118,450,715,274.74	0.00	-118,450,715,274.74
Subtotal					-3,980,833,843.56	-1,555,736,205.88	-5,536,570,049.44
	411400	TEMA53110010	INTEREST ON INVESTMENTS	DN	1,070,508,935.44	490,941,249.60	1,561,450,185.04
			MOTOR CARRIER FINES & PENALTIES	DN	2,645,216.90	1,195,435.25	3,840,652.15
			TRAFFIC SAFETY FINES & PENALTIES	DN	150,000.00	0.00	150,000.00
			DIESEL AND OTHER FUELS	DN	1,363,146,000.00	939,443,000.00	2,302,589,000.00
			HIGHWAY-TYPE TIRE TAX	DN	99,848,000.00	73,225,000.00	173,073,000.00
				DN	141,454,000.00	34,148,000.00	175,602,000.00
				DN	786,241,000.00	551,757,000.00	1,337,998,000.00
				DN	2,994,691,000.00	2,063,967,000.00	5,058,658,000.00
			TRANSFER OF TAXES TO LAND & WATER	DN	-1,000,000.00	0.00	-1,000,000.00
			TRANSFER OF TAXES TO SPORT FISH KEROSENE TRANSFERS	DN	-43,319,000.00 -149,352,000.00	-29,547,000.00 -99,855,000.00	-72,866,000.00
Subtotal		TFINA38043800	KERUSENE TRANSFERS	DN	6,265,013,152.34	4,025,274,684.85	-249,207,000.00 10,290,287,837.19
Subiolai					0,205,015,152.54	4,025,274,004.05	10,290,207,037.19
	412900	TFMA57650800	TRANSFERS FEDERAL HIGHWAY ADMINISTRATION	DN	-8,564,000,000.00	-4,815,000,000.00	-13,379,000,000.00
		TFMA57653100	TRANSFERS IMTP	DN	-1,600,000,000.00	-800,000,000.00	-2,400,000,000.00
		TFMA57655000	TRANSFERS TO DOT, MOTOR CARRIER SAFETY GRANTS	DN	-64,496,000.00	0.00	-64,496,000.00
Subtotal					-10,228,496,000.00	-5,615,000,000.00	-15,843,496,000.00
	420100	-	PRIOR YEAR DELIVERED ORDERS - OBLIGATIONS-PAID	DB	-1,769,207.00	0.00	-1,769,207.00
		-	PRIOR YEAR DELIVERED ORDERS - OBLIGATIONS-PAID	DN	-2,763,008.00	0.00	-2,763,008.00
		-	TOTAL ACTUAL RESOURCES - COLLECTED	DB	445,443.00	0.00	445,443.00
		-	TOTAL ACTUAL RESOURCES - COLLECTED	DN	-102,259,459,589.29	0.00	-102,259,459,589.29
0		-	TOTAL ACTUAL RESOURCES - COLLECTED	MN	220,696,910,640.13	0.00	220,696,910,640.13
Subtotal					118,433,364,278.84	0.00	118,433,364,278.84
	439400		INTEREST ON INVESTMENTS	DN	-1,070,508,935.44	-490,941,249.60	-1,561,450,185.04
			MOTOR CARRIER FINES & PENALTIES	DN	-2,645,216.90	-1,195,435.25	-3,840,652.15
			TRAFFIC SAFETY FINES & PENALTIES	DN	-150,000.00	0.00	-150,000.00
			TRANSFERS FEDERAL HIGHWAY ADMINISTRATION	DN	8,564,000,000.00	4,815,000,000.00	13,379,000,000.00
			TRANSFERS IMTP TRANSFERS TO DOT, MOTOR CARRIER SAFETY GRANTS	DN DN	1,600,000,000.00	800,000,000.00	2,400,000,000.00
			DIESEL AND OTHER FUELS	DN	64,496,000.00 -1,363,146,000.00	-939,443,000.00	64,496,000.00
			HIGHWAY-TYPE TIRE TAX	DN	-99,848,000.00	-73,225,000.00	-173,073,000.00
			HEAVY VEHICLE USE TAX	DN	-141,454,000.00	-34,148,000.00	-175,602,000.00
			RETAIL TAX ON TRUCKS	DN	-786,241,000.00	-551,757,000.00	-1,337,998,000.00
			GASOLINE AND RELATED FUELS	DN	-2,994,691,000.00	-2,063,967,000.00	-5,058,658,000.00
		TFMA58041500	TRANSFER OF TAXES TO LAND & WATER	DN	1,000,000.00	0.00	1,000,000.00
		TFMA58041600	TRANSFER OF TAXES TO SPORT FISH	DN	43,319,000.00	29,547,000.00	72,866,000.00
			KEROSENE TRANSFERS	DN	149,352,000.00	99,855,000.00	249,207,000.00
			RECEIPTS UNAVAILABLE FOR OBLIGATION UPON COLLECTION	XX	-118,433,364,278.84	0.00	-118,433,364,278.84
Subtotal					-114,469,881,431.18	1,589,725,315.15	-112,880,156,116.03
	531100	TFMA53110010	INTEREST ON INVESTMENTS	-	-1,053,157,939.54	-524,930,358.87	-1,578,088,298.41
Subtotal					-1,053,157,939.54	-524,930,358.87	-1,578,088,298.41
	576500	TFMA57650800	TRANSFERS FEDERAL HIGHWAY ADMINISTRATION	-	8,564,000,000.00	4,815,000,000.00	13,379,000,000.00
			TRANSFERS IMTP	-	1,600,000,000.00	800,000,000.00	2,400,000,000.00
		TFMA57655000	TRANSFERS TO DOT, MOTOR CARRIER SAFETY GRANTS	-	64,496,000.00	0.00	64,496,000.00
Subtotal					10,228,496,000.00	5,615,000,000.00	15,843,496,000.00
	580400	TFMA58040700	DIESEL AND OTHER FUELS	-	-1,363,146,000.00	-939,443,000.00	-2,302,589,000.00
		TFMA58040900	HIGHWAY-TYPE TIRE TAX	-	-99,848,000.00	-73,225,000.00	-173,073,000.00
		TFMA58041000	HEAVY VEHICLE USE TAX	-	-141,454,000.00	-34,148,000.00	-175,602,000.00
			RETAIL TAX ON TRUCKS	-	-786,241,000.00	-551,757,000.00	-1,337,998,000.00
			GASOLINE AND RELATED FUELS	-	-2,994,691,000.00	-2,063,967,000.00	-5,058,658,000.00
			TRANSFER OF TAXES TO LAND & WATER		1,000,000.00	0.00	1,000,000.00
			TRANSFER OF TAXES TO SPORT FISH	-	43,319,000.00	29,547,000.00	72,866,000.00
Subtotal		TEMA58045800	KEROSENE TRANSFERS	-	149,352,000.00 -5,191,709,000.00	99,855,000.00 -3,533,138,000.00	249,207,000.00 -8,724,847,000.00
	599700		MOTOR CARRIER FINES & PENALTIES TRAFFIC SAFETY FINES & PENALTIES		-2,645,216.90 -150,000.00	-1,195,435.25	-3,840,652.15 -150,000.00
Subtotal					-2,795,216.90	-1,195,435.25	-3,990,652.15
Subtotal							
Grand					0.00	0.00	0.00

Highway Trust Fund - Highway Investment Related - Trial Balance - Unaudited 69X81021 - Highway FY 2024 December 1, 2023 through December 31, 2023 Period Name: 2024-03

USSGL	COST CENTER	USSGL/COST CENTER DESCRIPTION	MANDATORY(M)/DISCRETIONARY(D) BALANCE(B)/NEW(N), COMBINATION(XX)	BEGINNING MONHTLY BALANCE	NET MONTHLY ACTIVITY	YEAR TO DATE BALANCE
101000	-	FUND BALANCE WITH TREASURY	-	1,436,483.52	-241,048.27	1,195,435.25
134200	-	INTEREST RECEIVABLE - INVESTMENTS	-	0.00	24,843,846.47	24,843,846.47
161000	-	INVESTMENTS IN U.S TREASURY SECURITIES ISSUED BY THE BUREAU OF THE FISCAL SERVICE	-	83,847,410,949.72	-1,340,171,734.17	82,507,239,215.55
331000	-	CUMULATIVE RESULTS OF OPERATIONS	-	-87,119,577,347.60	0.00	-87,119,577,347.60
Subtotal				-3,270,729,914.36	-1,315,568,935.97	-4,586,298,850.33
411400		INTEREST ON INVESTMENTS	DN	781,798,480.94	358,266,782.31	1,140,065,263.2
	TFMA53200800	MOTOR CARRIER FINES & PENALTIES	DN	2,645,216.90	1,195,435.25	3,840,652.15
		TRAFFIC SAFETY FINES & PENALTIES	DN	150,000.00	0.00	150,000.00
	TFMA58040700	DIESEL AND OTHER FUELS	DN	1,203,158,000.00	829,183,000.00	2,032,341,000.00
	TFMA58040900	HIGHWAY-TYPE TIRE TAX	DN	99,848,000.00	73,225,000.00	173,073,000.00
	TFMA58041000	HEAVY VEHICLE USE TAX	DN	141,454,000.00	34,148,000.00	175,602,000.00
	TFMA58041100	RETAIL TAX ON TRUCKS	DN	786,241,000.00	551,757,000.00	1,337,998,000.00
	TFMA58041200	GASOLINE AND RELATED FUELS	DN	2,526,669,000.00	1,741,402,000.00	4,268,071,000.00
	TFMA58041500	TRANSFER OF TAXES TO LAND & WATER	DN	-840,000.00	0.00	-840,000.00
		TRANSFER OF TAXES TO SPORT FISH	DN	-38,892,000.00	-26,488,000.00	-65,380,000.00
		KEROSENE TRANSFERS	DN	-131,774,000.00	-88,102,000.00	-219,876,000.00
Subtotal				5,370,457,697.84	3,474,587,217.56	8,845,044,915.40
412900	TFMA57650800	TRANSFERS FEDERAL HIGHWAY ADMINISTRATION	DN	-8,564,000,000.00	-4,815,000,000.00	-13,379,000,000.00
		TRANSFERS TO DOT, MOTOR CARRIER SAFETY GRANTS	DN	-64,496,000.00	0.00	-64,496,000.00
Subtotal				-8,628,496,000.00	-4,815,000,000.00	-13,443,496,000.00
420100		PRIOR YEAR DELIVERED ORDERS - OBLIGATIONS-PAID	DB	-1,768,341.00	0.00	-1,768,341.00
	-	PRIOR YEAR DELIVERED ORDERS - OBLIGATIONS-PAID	DN	-2,737,490.00	0.00	-2,737,490.00
	-	TOTAL ACTUAL RESOURCES - COLLECTED	DB	445,443.00	0.00	445,443.00
	-	TOTAL ACTUAL RESOURCES - COLLECTED	DN	-80,285,964,516.73	0.00	-80,285,964,516.73
	-	TOTAL ACTUAL RESOURCES - COLLECTED	MN	167,396,910,640.13	0.00	167,396,910,640.13
Subtotal				87,106,885,735.40	0.00	87,106,885,735.40
439400	TEMA53110010	INTEREST ON INVESTMENTS	DN	-781,798,480.94	-358,266,782.31	-1,140,065,263.25
459400		MOTOR CARRIER FINES & PENALTIES	DN	-2,645,216.90	-1,195,435.25	-3,840,652.15
		TRAFFIC SAFETY FINES & PENALTIES	DN	-150,000.00	0.00	-150,000.00
		TRANSFERS FEDERAL HIGHWAY ADMINISTRATION	DN	8,564,000,000.00	4,815,000,000.00	13,379,000,000.00
		TRANSFERS TO DOT, MOTOR CARRIER SAFETY GRANTS	DN	64,496,000.00	4,013,000,000.00	64,496,000.00
		DIESEL AND OTHER FUELS	DN	-1,203,158,000.00	-829,183,000.00	-2,032,341,000.00
		HIGHWAY-TYPE TIRE TAX	DN	-99,848,000.00	-73,225,000.00	-173,073,000.00
		HEAVY VEHICLE USE TAX	DN	-141,454,000.00	-34,148,000.00	-175,602,000.00
		RETAIL TAX ON TRUCKS	DN	-786,241,000.00	-551,757,000.00	-1,337,998,000.00
		GASOLINE AND RELATED FUELS	DN	-2,526,669,000.00	-1,741,402,000.00	-4,268,071,000.00
		TRANSFER OF TAXES TO LAND & WATER	DN	840,000.00	0.00	840,000.00
		TRANSFER OF TAXES TO SPORT FISH	DN	38,892,000.00	26,488,000.00	65,380,000.00
		KEROSENE TRANSFERS	DN	131,774,000.00	88,102,000.00	219,876,000.00
		RECEIPTS UNAVAILABLE FOR OBLIGATION UPON COLLECTION	XX	-87,106,885,735.40	0.00	-87,106,885,735.40
Subtotal	000000000		700	-83,848,847,433.24	1,340,412,782.44	-82,508,434,650.80
531100	TEMA53110010	INTEREST ON INVESTMENTS	-	-769,106,868.74	-383,110,628.78	-1,152,217,497.52
Subtotal				-769,106,868.74	-383,110,628.78	-1,152,217,497.52
576500	TFMA57650800	TRANSFERS FEDERAL HIGHWAY ADMINISTRATION	-	8,564,000,000.00	4,815,000,000.00	13,379,000,000.00
	TFMA57655000	TRANSFERS TO DOT, MOTOR CARRIER SAFETY GRANTS	-	64,496,000.00	0.00	64,496,000.00
Subtotal				8,628,496,000.00	4,815,000,000.00	13,443,496,000.00
580400	TFMA58040700	DIESEL AND OTHER FUELS	-	-1,203,158,000.00	-829,183,000.00	-2,032,341,000.00
		HIGHWAY-TYPE TIRE TAX	-	-99,848,000.00	-73,225,000.00	-173,073,000.00
		HEAVY VEHICLE USE TAX	-	-141,454,000.00	-34,148,000.00	-175,602,000.00
		RETAIL TAX ON TRUCKS	-	-786,241,000.00	-551,757,000.00	-1,337,998,000.00
		GASOLINE AND RELATED FUELS	-	-2,526,669,000.00	-1,741,402,000.00	-4,268,071,000.00
		TRANSFER OF TAXES TO LAND & WATER	-	840,000.00	0.00	840,000.00
	TFMA58041600	TRANSFER OF TAXES TO SPORT FISH	-	38,892,000.00	26,488,000.00	65,380,000.00
	TFMA58045800	KEROSENE TRANSFERS	-	131,774,000.00	88,102,000.00	219,876,000.00
Subtotal				-4,585,864,000.00	-3,115,125,000.00	-7,700,989,000.00
599700	TFMA53200800	MOTOR CARRIER FINES & PENALTIES	-	-2,645,216.90	-1,195,435.25	-3,840,652.15
		TRAFFIC SAFETY FINES & PENALTIES	· ·	-150,000.00	0.00	-150,000.00
Subtotal				-2,795,216.90	-1,195,435.25	-3,990,652.15
Grand				<u>0.00</u>	<u>0.00</u>	<u>0.00</u>

Highway Trust Fund - Mass Transit Investment Related - Trial Balance - Unaudited 69X81022 - Mass Transit FY 2024 December 1, 2023 through December 31, 2023 Period Name: 2024-03

USSGL	COST CENTER	USSGL/COST CENTER DESCRIPTION	MANDATORY(M)/DISCRETIONARY(D) BALANCE(B)/NEW(N), COMBINATION(XX)	BEGINNING MONHTLY BALANCE	NET MONTHLY ACTIVITY	YEAR TO DATE BALANCE
101000	-	FUND BALANCE WITH TREASURY	-	0.00	0.00	0.00
134200	-	INTEREST RECEIVABLE - INVESTMENTS	-	0.00	9,145,262.80	9,145,262.80
161000	-	INVESTMENTS IN U.S TREASURY SECURITIES ISSUED BY THE BUREAU OF THE FISCAL SERVICE	-	30,621,033,997.94	-249,312,532.71	30,371,721,465.23
331000	-	CUMULATIVE RESULTS OF OPERATIONS	-	-31,331,137,927.14	0.00	-31,331,137,927.14
Subtotal				-710,103,929.20	-240,167,269.91	-950,271,199.11
411400	TFMA53110010	INTEREST ON INVESTMENTS	DN	288,710,454.50	132,674,467.29	421,384,921.79
	TFMA58040700	DIESEL AND OTHER FUELS	DN	159,988,000.00	110,260,000.00	270,248,000.00
	TFMA58041200	GASOLINE AND RELATED FUELS	DN	468,022,000.00	322,565,000.00	790,587,000.00
	TFMA58041500	TRANSFER OF TAXES TO LAND & WATER	DN	-160,000.00	0.00	-160,000.00
	TFMA58041600	TRANSFER OF TAXES TO SPORT FISH	DN	-4,427,000.00	-3,059,000.00	-7,486,000.00
	TFMA58045800	KEROSENE TRANSFERS	DN	-17,578,000.00	-11,753,000.00	-29,331,000.00
Subtotal				894,555,454.50	550,687,467.29	1,445,242,921.79
412900	TFMA57653100	TRANSFERS IMTP	DN	-1,600,000,000.00	-800,000,000.00	-2,400,000,000.00
Subtotal				-1,600,000,000.00	-800,000,000.00	-2,400,000,000.00
420100		PRIOR YEAR DELIVERED ORDERS - OBLIGATIONS-PAID	DB	-866.00	0.00	-866.00
	-	PRIOR YEAR DELIVERED ORDERS - OBLIGATIONS-PAID	DN	-25,518.00	0.00	-25,518.00
	-	TOTAL ACTUAL RESOURCES - COLLECTED	DN	-21,973,495,072.56	0.00	-21,973,495,072.56
	-	TOTAL ACTUAL RESOURCES - COLLECTED	MN	53,300,000,000.00	0.00	53,300,000,000.00
Subtotal				31,326,478,543.44	0.00	31,326,478,543.44
439400		INTEREST ON INVESTMENTS	DN	-288,710,454.50	-132,674,467.29	-421,384,921.79
		TRANSFERS IMTP	DN	1,600,000,000.00	800,000,000.00	2,400,000,000.00
		DIESEL AND OTHER FUELS	DN	-159,988,000.00	-110,260,000.00	-270,248,000.00
		GASOLINE AND RELATED FUELS	DN	-468,022,000.00	-322,565,000.00	-790,587,000.00
		TRANSFER OF TAXES TO LAND & WATER	DN	160,000.00	0.00	160,000.00
		TRANSFER OF TAXES TO SPORT FISH	DN	4,427,000.00	3,059,000.00	7,486,000.00
		KEROSENE TRANSFERS	DN	17,578,000.00	11,753,000.00	29,331,000.00
Subtotal		RECEIPTS UNAVAILABLE FOR OBLIGATION UPON COLLECTION	XX	-31,326,478,543.44 -30,621,033,997.94	0.00 249,312,532.71	-31,326,478,543.44 -30,371,721,465.23
531100 Subtotal	IFMA53110010	INTEREST ON INVESTMENTS	-	-284,051,070.80 -284,051,070.80	-141,819,730.09 -141,819,730.09	-425,870,800.89 - 425,870,800.89
576500	TEMA57653100	TRANSFERS IMTP		1,600,000,000.00	800,000,000.00	2.400.000.000.00
Subtotal				1,600,000,000.00	800,000,000.00	2,400,000,000.00
580400		DIESEL AND OTHER FUELS	-	-159,988,000.00	-110,260,000.00	-270,248,000.00
		GASOLINE AND RELATED FUELS	-	-468,022,000.00	-322,565,000.00	-790,587,000.00
		TRANSFER OF TAXES TO LAND & WATER	-	160,000.00	0.00	160,000.00
		TRANSFER OF TAXES TO SPORT FISH	-	4,427,000.00	3,059,000.00	7,486,000.00
	TFMA58045800	KEROSENE TRANSFERS	-	17,578,000.00	11,753,000.00	29,331,000.00
Subtotal				-605,845,000.00	-418,013,000.00	-1,023,858,000.00
Grand Total				<u>0.00</u>	<u>0.00</u>	<u>0.00</u>

Highway Trust Fund Investment Related - Balance Sheet - Unaudited Combined FY 2024 December 31, 2023 Period Name: 2024-03

Account Type	Account Description	Ending Balance
ASSETS	FUND BALANCE WITH TREASURY	1,195,435.25
	INTEREST RECEIVABLE - INVESTMENTS	33,989,109.27
	INVESTMENTS IN U.S TREASURY SECURITIES ISSUED BY THE BUREAU OF	112,878,960,680.78
	THE FISCAL SERVICE	
TOTAL		<u>112,914,145,225.30</u>
LIABILITY & EQUITY	CUMULATIVE RESULTS OF OPERATIONS	-118,450,715,274.74
	NET INCOME	5,536,570,049.44
TOTAL		<u>-112,914,145,225.30</u>

Highway Trust Fund Investment Related - Balance Sheet - Unaudited 69X81021 - Highway FY 2024 December 31, 2023 Period Name: 2024-03

Account Type	Account Description	Ending Balance
ASSETS	FUND BALANCE WITH TREASURY	1,195,435.25
	INTEREST RECEIVABLE - INVESTMENTS	24,843,846.47
	INVESTMENTS IN U.S TREASURY SECURITIES ISSUED BY THE BUREAU OF THE FISCAL SERVICE	82,507,239,215.55
TOTALS		82,533,278,497.27
LIABILITY & EQUITY	CUMULATIVE RESULTS OF OPERATIONS	-87,119,577,347.60
	NET INCOME	4,586,298,850.33
TOTALS		<u>-82,533,278,497.27</u>

Highway Trust Fund Investment Related - Balance Sheet - Unaudited 69X81022 - Mass Transit FY 2024 December 31, 2023 Period Name: 2024-03

Account Type	Account Description	Ending Balance
ASSETS	FUND BALANCE WITH TREASURY	0.00
	INTEREST RECEIVABLE - INVESTMENTS	9,145,262.80
	INVESTMENTS IN U.S TREASURY SECURITIES ISSUED BY THE BUREAU OF	30,371,721,465.23
	THE FISCAL SERVICE	
TOTALS		30,380,866,728.03
LIABILITY & EQUITY	CUMULATIVE RESULTS OF OPERATIONS	-31,331,137,927.14
	NET INCOME	950,271,199.11
TOTALS		-30,380,866,728.03

Highway Trust Fund Investment Related - Income Statement - Unaudited Combined FY 2024 October 1, 2023 through December 31, 2023 Period Name: 2024-03

Revenue Type	USSGL	Ussgl Description	Cost Center	Cost Center Description	Activity	Ending Balance
INCOME	531100	INTEREST REVENUE - INVESTMENTS - NON EXCHANGE	TFMA53110010	INTEREST ON INVESTMENTS	-524,930,358.87	-1,578,088,298.41
	SUM USSGL				-524,930,358.87	-1,578,088,298.41
	580400	TAX REVENUE COLLECTED - EXCISE	TFMA58040700	DIESEL AND OTHER FUELS	-939,443,000.00	-2,302,589,000.00
			TFMA58040900	HIGHWAY-TYPE TIRE TAX	-73,225,000.00	-173,073,000.00
			TFMA58041000	HEAVY VEHICLE USE TAX	-34,148,000.00	-175,602,000.00
			TFMA58041100	RETAIL TAX ON TRUCKS	-551,757,000.00	-1,337,998,000.00
			TFMA58041200	GASOLINE AND RELATED FUELS	-2,063,967,000.00	-5,058,658,000.00
			TFMA58041500	TRANSFER OF TAXES TO LAND & WATER	0.00	1,000,000.00
			TFMA58041600	TRANSFER OF TAXES TO SPORT FISH	29,547,000.00	72,866,000.00
			TFMA58045800	KEROSENE TRANSFERS	99,855,000.00	249,207,000.00
	SUM USSGL				-3,533,138,000.00	-8,724,847,000.00
	599700	FINANCING SOURCES TRANSFERRED IN FROM CUSTODIAL STATEMENT	TFMA53200800	MOTOR CARRIER FINES & PENALTIES	-1,195,435.25	-3,840,652.15
		COLLECTIONS	TFMA53201000	TRAFFIC SAFETY FINES & PENALTIES	0.00	-150,000.00
	SUM USSGL				-1,195,435.25	-3,990,652.15
TOTAL					-4,059,263,794.12	-10,306,925,950.56
EXPENSES	576500	NONEXPENDITURE FINANCING SOURCES - TRANSFERS-OUT - OTHER	TFMA57650800	TRANSFERS FEDERAL HIGHWAY ADMINISTRATION	4,815,000,000.00	13,379,000,000.00
			TFMA57653100	TRANSFERS IMTP	800,000,000.00	2,400,000,000.00
			TFMA57655000	TRANSFERS TO DOT, MOTOR CARRIER	0.00	64,496,000.00
	SUM USSGL				5,615,000,000.00	15,843,496,000.00
TOTAL					5,615,000,000.00	15,843,496,000.00
GRAND TOTAL					1,555,736,205.88	5,536,570,049.44

Highway Trust Fund Investment Related - Income Statement - Unaudited 69X81021 - Highway Trust FY 2024 October 1, 2023 through December 31, 2023 Period Name: 2024-03

Revenue Type	USSGL	Ussgl Description	Cost Center	Cost Center Description	Activity	Ending Balance
INCOME	580400	TAX REVENUE COLLECTED - EXCISE	TFMA58040700	DIESEL AND OTHER FUELS	-829,183,000.00	-2,032,341,000.00
			TFMA58040900	HIGHWAY-TYPE TIRE TAX	-73,225,000.00	-173,073,000.00
			TFMA58041000	HEAVY VEHICLE USE TAX	-34,148,000.00	-175,602,000.00
			TFMA58041100	RETAIL TAX ON TRUCKS	-551,757,000.00	-1,337,998,000.00
1			TFMA58041200	GASOLINE AND RELATED FUELS	-1,741,402,000.00	-4,268,071,000.00
			TFMA58041500	TRANSFER OF TAXES TO LAND & WATER	0.00	840,000.00
			TFMA58041600	TRANSFER OF TAXES TO SPORT FISH	26,488,000.00	65,380,000.00
1			TFMA58045800	KEROSENE TRANSFERS	88,102,000.00	219,876,000.00
1	SUM USSGL				-3,115,125,000.00	-7,700,989,000.00
	531100	INTEREST REVENUE - INVESTMENTS - NON EXCHANGE	TFMA53110010	INTEREST ON INVESTMENTS	-383,110,628.78	-1,152,217,497.52
1	SUM USSGL				-383,110,628.78	-1,152,217,497.52
	599700	FINANCING SOURCES TRANSFERRED IN FROM CUSTODIAL STATEMENT COLLECTIONS	TFMA53200800	MOTOR CARRIER FINES & PENALTIES	-1,195,435.25	-3,840,652.15
1			TFMA53201000	TRAFFIC SAFETY FINES & PENALTIES	0.00	-150,000.00
1	SUM USSGL				-1,195,435.25	-3,990,652.15
TOTAL					-3,499,431,064.03	-8,857,197,149.67
EXPENSES	576500	NONEXPENDITURE FINANCING SOURCES - TRANSFERS-OUT - OTHER	TFMA57650800	TRANSFERS FEDERAL HIGHWAY ADMINISTRATION	4,815,000,000.00	13,379,000,000.00
			TFMA57655000	TRANSFERS TO DOT, MOTOR CARRIER SAFETY GRANTS	0.00	64,496,000.00
	SUM USSGL				4,815,000,000.00	13,443,496,000.00
TOTAL					4,815,000,000.00	13,443,496,000.00
Grand Total					1,315,568,935.97	4,586,298,850.33

Highway Trust Fund Investment Related - Income Statement - Unaudited 69X81022 - Mass Transit FY 2024 October 1, 2023 through December 31, 2023 Period Name: 2024-03

Revenue Type	USSGL	Ussgl Description	Cost Center	Cost Center Description	Activity	Ending Balance
INCOME	580400	TAX REVENUE COLLECTED - EXCISE	TFMA58040700	DIESEL AND OTHER FUELS	-110,260,000.00	-270,248,000.00
			TFMA58041200	GASOLINE AND RELATED FUELS	-322,565,000.00	-790,587,000.00
			TFMA58041500	TRANSFER OF TAXES TO LAND &	0.00	160,000.00
				WATER		
			TFMA58041600	TRANSFER OF TAXES TO SPORT FISH	3,059,000.00	7,486,000.00
			TFMA58045800	KEROSENE TRANSFERS	11,753,000.00	29,331,000.00
	SUM USSGL				-418,013,000.00	-1,023,858,000.00
	531100	INTEREST REVENUE - INVESTMENTS - NON EXCHANGE	TFMA53110010	INTEREST ON INVESTMENTS	-141,819,730.09	-425,870,800.89
	SUM USSGL				-141,819,730.09	-425,870,800.89
TOTAL					-559,832,730.09	-1,449,728,800.89
EXPENSES	576500	NONEXPENDITURE FINANCING SOURCES - TRANSFERS-OUT - OTHER	TFMA57653100	TRANSFERS IMTP	800,000,000.00	2,400,000,000.00
	SUM USSGL				800,000,000.00	2,400,000,000.00
TOTAL					800,000,000.00	2,400,000,000.00
Grand Total					240,167,269.91	950,271,199.11

Highway Trust Fund Monthly Transaction Activity Combined FY 2024 December 2023 Period Name: 2024-03

TRANSACTION CODE	DESCRIPTION	MANDATORY/DISCRETIO NARY	BFY	PERIOD	POSTED DATE	AMOUNT
TFMA53200800	MOTOR CARRIER FINES & PENALTIES	DN	2024	2024-03	01/04/2024	-1,195,435.25
TFMA53200800	MOTOR CARRIER FINES & PENALTIES	Subtotal				-1,195,435.25
Total						-1,195,435.25
TFMA57650800	TRANSFERS FEDERAL HIGHWAY ADMINISTRATION	DN	2024	2024-03	12/01/2023	1,494,000,000.00
TFMA57650800	TRANSFERS FEDERAL HIGHWAY ADMINISTRATION	DN	2024	2024-03	12/08/2023	841,000,000.00
TFMA57650800	TRANSFERS FEDERAL HIGHWAY ADMINISTRATION	DN	2024	2024-03	12/15/2023	709,000,000.00
TFMA57650800	TRANSFERS FEDERAL HIGHWAY ADMINISTRATION	DN	2024	2024-03	12/22/2023	909,000,000.00
TFMA57650800	TRANSFERS FEDERAL HIGHWAY ADMINISTRATION	DN	2024	2024-03	12/29/2023	862,000,000.00
TFMA57650800	TRANSFERS FEDERAL HIGHWAY ADMINISTRATION	Subtotal				4,815,000,000.00
Total						4,815,000,000.00
TFMA57653100	TRANSFERS IMTP	DN	2024	2024-03	12/20/2023	800,000,000.00
TFMA57653100	TRANSFERS IMTP	Subtotal				800,000,000.00
Total						800,000,000.00
TFMA58040700	DIESEL AND OTHER FUELS	DN	2024	2024-03	12/08/2023	-388,220,000.00
TFMA58040700	DIESEL AND OTHER FUELS	DN	2024	2024-03	12/08/2023	-51,623,000.00
TFMA58040700	DIESEL AND OTHER FUELS	DN	2024	2024-03	12/26/2023	-440,963,000.00
TFMA58040700	DIESEL AND OTHER FUELS	DN	2024	2024-03	12/26/2023	-58,637,000.00
TFMA58040700	DIESEL AND OTHER FUELS	Subtotal				-939,443,000.00
Total						-939,443,000.00
TFMA58040900	HIGHWAY-TYPE TIRE TAX	DN	2024	2024-03	12/08/2023	-34,284,000.00
TFMA58040900	HIGHWAY-TYPE TIRE TAX	DN	2024	2024-03	12/26/2023	-38,941,000.00
TFMA58040900	HIGHWAY-TYPE TIRE TAX	Subtotal				-73,225,000.00
Total						-73,225,000.00
TFMA58041000	HEAVY VEHICLE USE TAX	DN	2024	2024-03	12/08/2023	-15,988,000.00
TFMA58041000	HEAVY VEHICLE USE TAX	DN	2024	2024-03	12/26/2023	-18,160,000.00
TFMA58041000	HEAVY VEHICLE USE TAX	Subtotal				-34,148,000.00
Total						-34,148,000.00
TFMA58041100	RETAIL TAX ON TRUCKS	DN	2024	2024-03	12/08/2023	-258,330,000.00

Highway Trust Fund Monthly Transaction Activity Combined FY 2024 December 2023 Period Name: 2024-03

TRANSACTION CODE	DESCRIPTION	MANDATORY/DISCRETIO NARY	BFY	PERIOD	POSTED DATE	AMOUNT
TFMA58041100	RETAIL TAX ON TRUCKS	DN	2024	2024-03	12/26/2023	-293,427,000.00
TFMA58041100	RETAIL TAX ON TRUCKS	Subtotal				-551,757,000.00
Total						-551,757,000.00
TFMA58041200	GASOLINE AND RELATED FUELS	DN	2024	2024-03	12/08/2023	-151,023,000.00
TFMA58041200	GASOLINE AND RELATED FUELS	DN	2024	2024-03	12/08/2023	-815,316,000.00
TFMA58041200	GASOLINE AND RELATED FUELS	DN	2024	2024-03	12/26/2023	-926,086,000.00
TFMA58041200	GASOLINE AND RELATED FUELS	DN	2024 2024-03		12/26/2023	-171,542,000.00
TFMA58041200	GASOLINE AND RELATED FUELS	Subtotal				-2,063,967,000.00
Total						-2,063,967,000.00
TFMA58041600	TRANSFER OF TAXES TO SPORT FISH	DN	2024	2024-03	12/08/2023	
TFMA58041600	TRANSFER OF TAXES TO SPORT FISH	DN	2024	2024-03	12/08/2023	5,208,000.00
TFMA58041600	TRANSFER OF TAXES TO SPORT FISH	DN	2024	2024-03	12/08/2023	8,036,000.00
TFMA58041600	TRANSFER OF TAXES TO SPORT FISH	DN	2024	2024-03	12/26/2023	5,208,000.00
TFMA58041600	TRANSFER OF TAXES TO SPORT FISH	DN	2024	2024-03	12/26/2023	8,036,000.00
TFMA58041600	TRANSFER OF TAXES TO SPORT FISH	DN	2024 2024-03		12/26/2023	1,529,000.00
TFMA58041600	TRANSFER OF TAXES TO SPORT FISH	Subtotal				29,547,000.00
Total						29,547,000.00
TFMA58045800	KEROSENE TRANSFERS	DN	2024	2024-03	12/08/2023	11,204,000.00
TFMA58045800	KEROSENE TRANSFERS	DN	2024	2024-03	12/08/2023	30,045,000.00
TFMA58045800	KEROSENE TRANSFERS	DN	2024	2024-03	12/08/2023	1,495,000.00
TFMA58045800	KEROSENE TRANSFERS	DN	2024	2024-03	12/08/2023	4,007,000.00
TFMA58045800	KEROSENE TRANSFERS	DN	2024	2024-03	12/26/2023	12,727,000.00
TFMA58045800	KEROSENE TRANSFERS	DN	2024	2024-03	12/26/2023	34,126,000.00
TFMA58045800	KEROSENE TRANSFERS	DN	2024	2024-03	12/26/2023	1,698,000.00
TFMA58045800	KEROSENE TRANSFERS	DN	2024	2024-03	12/26/2023	4,553,000.00
TFMA58045800	KEROSENE TRANSFERS	Subtotal				99,855,000.00
Total						99,855,000.00
Grand Total						2,080,666,564.75

Highway Trust Fund Monthly Transaction Activity 69X81021 - Highway Trust FY 2024 December 2023 Period Name: 2024-03

TRANSACTION CODE	DESCRIPTION	MANDATORY/DISCRETIO NARY	BFY	PERIOD	POSTED DATE	AMOUNT
TFMA53200800	MOTOR CARRIER FINES & PENALTIES	DN	2024	2024-03	01/04/2024	-1,195,435.25
TFMA53200800	MOTOR CARRIER FINES & PENALTIES	Subtotal				-1,195,435.25
Total						-1,195,435.25
TFMA57650800	TRANSFERS FEDERAL HIGHWAY	DN	2024	2024-03	12/01/2023	1,494,000,000.00
	ADMINISTRATION					
TFMA57650800	TRANSFERS FEDERAL HIGHWAY	DN	2024	2024-03	12/08/2023	841,000,000.00
	ADMINISTRATION					
TFMA57650800	TRANSFERS FEDERAL HIGHWAY	DN	2024	2024-03	12/15/2023	709,000,000.00
	ADMINISTRATION					
TFMA57650800	TRANSFERS FEDERAL HIGHWAY	DN	2024	2024-03	12/22/2023	909,000,000.00
	ADMINISTRATION					
TFMA57650800	TRANSFERS FEDERAL HIGHWAY	DN	2024	2024-03	12/29/2023	862,000,000.00
	ADMINISTRATION					
TFMA57650800	TRANSFERS FEDERAL HIGHWAY	Subtotal				4,815,000,000.00
	ADMINISTRATION					.,,,
Total						4.815.000.000.00
TFMA58040700	DIESEL AND OTHER FUELS	DN	2024	2024-03	12/08/2023	-388,220,000.00
TFMA58040700	DIESEL AND OTHER FUELS	DN	2024	2024-03	12/26/2023	
TFMA58040700	DIESEL AND OTHER FUELS	Subtotal				-829,183,000.00
Total		Gubtotal				-829,183,000.00
TFMA58040900	HIGHWAY-TYPE TIRE TAX	DN	2024	2024-03	12/08/2023	-34,284,000.00
TFMA58040900	HIGHWAY-TYPE TIRE TAX	DN	2024	2024-03	12/26/2023	-38.941.000.00
TFMA58040900	HIGHWAY-TYPE TIRE TAX	Subtotal	2024	2024-00	12/20/2020	-73.225.000.00
Total		Subtotal				-73,225,000.00
TFMA58041000	HEAVY VEHICLE USE TAX	DN	2024	2024-03	12/08/2023	-15,988,000.00
TFMA58041000	HEAVY VEHICLE USE TAX	DN	2024	2024-03	12/26/2023	
TFMA58041000	HEAVY VEHICLE USE TAX	Subtotal	2024	2024-00	12/20/2020	-34.148.000.00
Total		Subtotal				-34.148.000.00
TFMA58041100	RETAIL TAX ON TRUCKS	DN	2024	2024-03	12/08/2023	-258.330.000.00
TFMA58041100	RETAIL TAX ON TRUCKS	DN	2024	2024-03	12/26/2023	-293,427,000.00
TFMA58041100	RETAIL TAX ON TRUCKS	Subtotal	2024	2024-03	12/20/2023	-551,757,000.00
Total	RETAIL TAX ON TROCKS	Subiotal				-551,757,000.00
TFMA58041200	GASOLINE AND RELATED FUELS	DN	2024	2024-03	12/08/2023	-815,316,000.00
TFMA58041200	GASOLINE AND RELATED FUELS	DN	2024	2024-03	12/06/2023	
TFMA58041200	GASOLINE AND RELATED FUELS	Subtotal	2024	2024-03	12/26/2023	
	GASOLINE AND RELATED FUELS	Subtotai				-1,741,402,000.00
Total TFMA58041600		DN	2024	0004.00	10/00/0000	-1,741,402,000.00
	TRANSFER OF TAXES TO SPORT FISH	DN	2024	2024-03	12/08/2023	5,208,000.00
TFMA58041600	TRANSFER OF TAXES TO SPORT FISH		2024	2024-03	12/08/2023	
TFMA58041600	TRANSFER OF TAXES TO SPORT FISH	DN		2024-03	12/26/2023	5,208,000.00
TFMA58041600	TRANSFER OF TAXES TO SPORT FISH	DN	2024	2024-03	12/26/2023	8,036,000.00
TFMA58041600	TRANSFER OF TAXES TO SPORT FISH	Subtotal				26,488,000.00
Total						26,488,000.00
TFMA58045800	KEROSENE TRANSFERS	DN	2024	2024-03	12/08/2023	11,204,000.00
TFMA58045800	KEROSENE TRANSFERS	DN	2024	2024-03	12/08/2023	30,045,000.00
TFMA58045800	KEROSENE TRANSFERS	DN	2024	2024-03	12/26/2023	
TFMA58045800	KEROSENE TRANSFERS	DN	2024	2024-03	12/26/2023	
TFMA58045800	KEROSENE TRANSFERS	Subtotal				88,102,000.00
Total						88,102,000.00
Grand Total						1,698,679,564.75

Highway Trust Fund Monthly Transaction Activity 69X81022 - Mass Transit FY 2024 December 2023 Period Name: 2024-03

TRANSACTION CODE	DESCRIPTION	MANDATORY/DISCRETIO NARY	BFY	PERIOD	POSTED DATE	AMOUNT
TFMA57653100	TRANSFERS IMTP	DN	2024	2024-03	12/20/2023	800,000,000.00
TFMA57653100	TRANSFERS IMTP	Subtotal				800,000,000.00
Total						800,000,000.00
TFMA58040700	DIESEL AND OTHER FUELS	DN	2024	2024-03	12/08/2023	-51,623,000.00
TFMA58040700	DIESEL AND OTHER FUELS	DN	2024	2024-03	12/26/2023	-58,637,000.00
TFMA58040700	DIESEL AND OTHER FUELS	Subtotal				-110,260,000.00
Total						-110,260,000.00
TFMA58041200	GASOLINE AND RELATED FUELS	DN	2024	2024-03	12/08/2023	-151,023,000.00
TFMA58041200	GASOLINE AND RELATED FUELS DN 2024		2024	2024-03	12/26/2023	-171,542,000.00
TFMA58041200	GASOLINE AND RELATED FUELS	Subtotal				-322,565,000.00
Total						-322,565,000.00
TFMA58041600	TRANSFER OF TAXES TO SPORT FISH	DN	2024	2024-03	12/08/2023	1,530,000.00
TFMA58041600	TRANSFER OF TAXES TO SPORT FISH	DN	2024	2024-03	12/26/2023	1,529,000.00
TFMA58041600	TRANSFER OF TAXES TO SPORT FISH	Subtotal				3,059,000.00
Total						3,059,000.00
TFMA58045800	KEROSENE TRANSFERS	DN	2024	2024-03	12/08/2023	1,495,000.00
TFMA58045800	KEROSENE TRANSFERS	DN	2024	2024-03	12/08/2023	4,007,000.00
TFMA58045800	KEROSENE TRANSFERS	DN	2024	2024-03	12/26/2023	1,698,000.00
TFMA58045800	KEROSENE TRANSFERS	DN	2024	2024-03	12/26/2023	4,553,000.00
TFMA58045800	KEROSENE TRANSFERS	Subtotal				11,753,000.00
Total						11,753,000.00
Grand Total						381,987,000.00

Highway Trust Fund 69X8102 December 2023 Footnotes

(1) Summary of Significant Accounting Policies

(a) Reporting Entity

The accompanying Balance Sheet of the Highway Trust Fund and related Income Statement pertain to the aspects of the Highway Trust Fund that is serviced by the Funds Management Branch (FMB) of the Bureau of the Fiscal Service (Fiscal Service) of the U.S. Department of the Treasury (Treasury). The Highway Trust Fund was created by legislation enacted by the U.S. Congress.

FMB acts as a service organization which processes receipts, disbursements, and transfers related to the Highway Trust Fund based upon information received and recorded by FMB from Treasury's Office of Tax Analysis (OTA) and the Internal Revenue Service (IRS), and the program agency responsible for the trust fund activity, Treasury's Bureau of the Fiscal Service (Fiscal Service), and other Treasury bureaus. As part of its functions, Fiscal Service also manages the investments, maintains related accounting records and supporting documentation, and reports financial activity. The financial activity reported in the accompanying Balance Sheet and Income Statement is limited to the activities performed by FMB.

The program agency is responsible for administering, regulating, and monitoring the program activities funded by the trust fund. The program agency makes all decisions regarding dispositions from the trust funds. As such, the Balance Sheet and Income Statement do not include information regarding the ultimate disposition of amounts transferred from the trust fund to the program agency.

The program agency is responsible for reporting on the financial position of the trust fund. As such, the financial position of the trust fund in the program agency's records may differ from what has been illustrated in the accompanying Balance Sheet and Income Statement.

(b) Basis of Presentation

The Balance Sheet and Income Statement have been prepared to report the assets and liabilities of the trust funds under the function performed by FMB, and the related activity, in accordance with the measurement and criteria discussed below.

(c) Basis of Accounting

The Investments on the Balance Sheet and Interest Revenue on Investments reported on the Income Statement are reported using the accrual basis of accounting. All other accounts and activity reported on the Balance Sheet and Income Statement are reported on the cash basis.

(d) Fund Balance with Treasury

The Trust Fund does not maintain cash in commercial bank accounts. Treasury processes cash receipts and disbursements. Fund Balance with Treasury represents net revenue, disposition of revenue, and investment activity. Fund balance with Treasury is reported based on the balance reported by the Fiscal Service's Government-wide Accounting and Reporting Modernization Project (GWA) Account Statement and reconciling transactions identified and recorded by FMB.

(e) Interest Receivables

Interest receivables are calculated and reported by FMB based on the investment terms received and recorded by FMB from Fiscal Service's Federal Investments & Borrowings Branch (FIBB) in the investment confirmations and monthly statements of account.

Highway Trust Fund 69X8102 December 2023

Footnotes

(f) Investments

Pursuant to authorizing legislation, the Secretary of the Treasury shall invest, at the direction of the program agencies, such portion of the trust fund balances as is not, in the judgment of the program agencies, necessary to meet current withdrawals. Such investments shall be in non-marketable par value or non-marketable market-based securities as authorized by legislation. Par value securities are special issue bonds or certificates of indebtedness that bear interest determined by legislation or the Treasury. Market-based securities are Treasury securities that are not traded on any securities exchange, but mirror the prices of marketable securities with similar terms. Both par value and market-based securities are issued and redeemed by FIBB.

FMB follows Treasury fiscal investment policy guidelines. FMB determines the term of the securities purchased based on direction provided by the program agency. The securities are acquired and held in the name of the Secretary of the Treasury for the trust fund. The interest on and proceeds from the sale or redemption of any security held for the trust fund is credited to the trust fund. Investments are selected for liquidation based on the following order: earliest maturity date, lowest prevailing interest rate, and first security in first security out.

Link to Fiscal Service's Federal Investments & Borrowings Branch Investment Statement of Account: FIBB Investment Account Statement

https://www.treasurydirect.gov/govt/reports/fip/acctstmt/acctstmt.htm

Investments are calculated and reported at net cost based on the cost and premium/discount amounts reported to FMB in the investment confirmations and monthly statements of account received from FIBB.

(g) Equity

Equity is calculated and reported by FMB based on the assets of the trust fund. Equity is calculated as the difference between Total Assets and Total Liabilities.

(h) Interest Revenue

Interest revenue is reported based on the amounts received and recorded by FMB from FIBB in the monthly statements of account and accrued interest and amortization calculated by FMB. Amortization of any premiums and discounts on investments is calculated and reported by FMB based on the investment terms reported to FMB by FIBB using the straight-line method for investments with a term equal to or less than one year and using the level yield method which approximates the interest method for investments with a term of greater than one year.

As stated above in (c) Basis of Accounting, the Investments on the Balance Sheet and Interest Revenue on Investments reported on the Income Statement are reported using the accrual basis of accounting. The following amounts represent cash basis interest earnings for the current month and the current fiscal year to date.

Current Month			Fiscal Year-to-Date		
Highway	\$	358,266,782.31	\$	1,140,065,263.25	
Mass	\$	132,674,467.29	\$	421,384,921.79	
Total	\$	490,941,249.60	\$	1,561,450,185.04	

(i) Revenues

Pursuant to authorizing legislation, revenue activity recorded in the trust funds consists primarily of interest, penalties, fines, administrative fees, transfers in from program agencies, tax revenues, tax adjustments, tax refunds, premiums, cost recoveries, and other income, which are transferred from the General Fund of the Treasury or from program agencies to the Trust Funds.

Penalties, fines, administrative fees, transfers in from program agencies, premiums, cost recoveries, and other income are reported based on the amounts received and recorded by FMB from Fiscal Service and the program agencies responsible for the respective trust fund activity.

Tax revenues, tax adjustments, and tax refunds are reported based on the amounts received and recorded by FMB from the OTA, IRS, Fiscal Service, and/or U.S. Customs and Border Protection. OTA estimates the tax revenues each month based on projected tax receipts and provides the estimates to Fiscal Service. Fiscal Service transfers the amount of estimated taxes to the trust fund accounts. The IRS or program agencies generally certify the tax revenues within two quarters after the taxes are estimated (i.e., 1st quarter estimate is certified in the 3rd quarter) and provide this certification to Fiscal Service. Fiscal Service reports the tax adjustment as the difference between the taxes estimated by OTA and taxes certified by the IRS/program agencies and adjusts the trust fund accounts accordingly. Fiscal Service reports the tax adjustments to FMB. As a result of the timing of the certifications, the Income Statement includes certified tax revenues (i.e. actual tax revenues) for the first three quarters of the fiscal year.

(j) Transfers to Program Agencies

Highway Trust Fund 69X8102 December 2023

Footnotes

Dispositions from the Trust Fund are made in accordance with the authorizing legislation to the program agency, which is responsible for the ultimate disposition of such funds, to cover program administration and related costs as defined by law. Transfers to program agencies are calculated and reported based on the disbursement request amounts received and recorded by FMB from the program agency responsible for the respective trust fund activity and the disbursement amounts returned and recorded by FMB from the program agencies responsible for the respective trust fund activity.

**Please note in the February 2022 period, a reversal of a draw down from fund FMCSA 69-X-8159, FTA 69-X-8191 & NHTSA 69-X-8362 for the amount of 48,246,997.09, 555,729.12, 17,732,783.01 respectively were recorded.. Since BFS's statements do not report payable and receivables, BFS will report the transaction as follow: Debit to 101000, Credit to 575500, Debit 412900, Credit to 439400.

(2) Related Parties

FMB, on behalf of the Secretary of the Treasury, compiles amounts deposited into the trust fund, invests receipts in Treasury securities, redeems securities and transfers funds to the program agency, maintains accounting records for receipts and disbursements of the trust fund, and reports trust fund financial activity to the program agency agency determines and other interested parties. The program agency, OTA, IRS, and/or Fiscal Service determine the amounts to be deposited in the trust fund. The program agency determines the disposition of the trust fund balances.